

PRODUCTION

guest artists, Zoom, event marketing, streaming costs, supplies, etc.

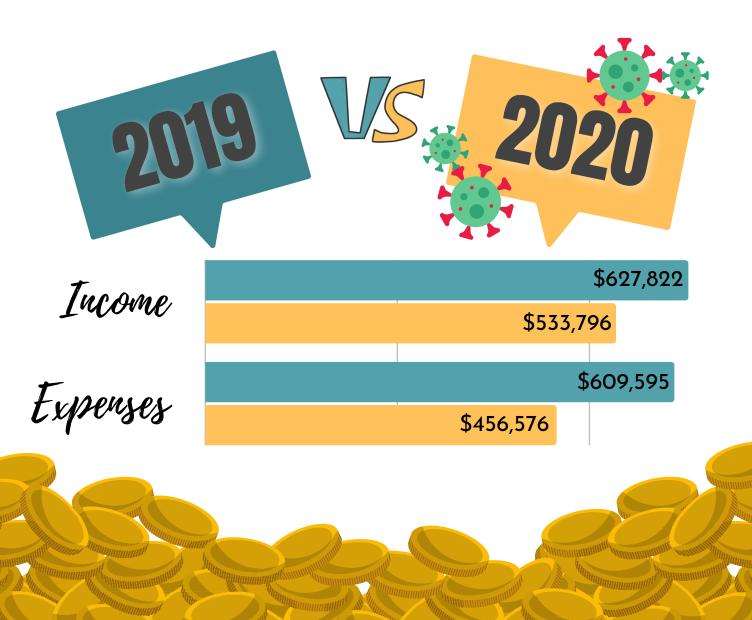
CONTRACT SERVICES

bookkeeper, grant writer, lawyer, etc.

GENERAL OVERHEAD

rent, banking, utilities, taxes, insurance, etc.





2020 Performance statistics

TOTAL LIVESTREAM VIEWS **39,813**

35th Holiday Concert 23,000 views

Annual Spring Concerts 5,800 views

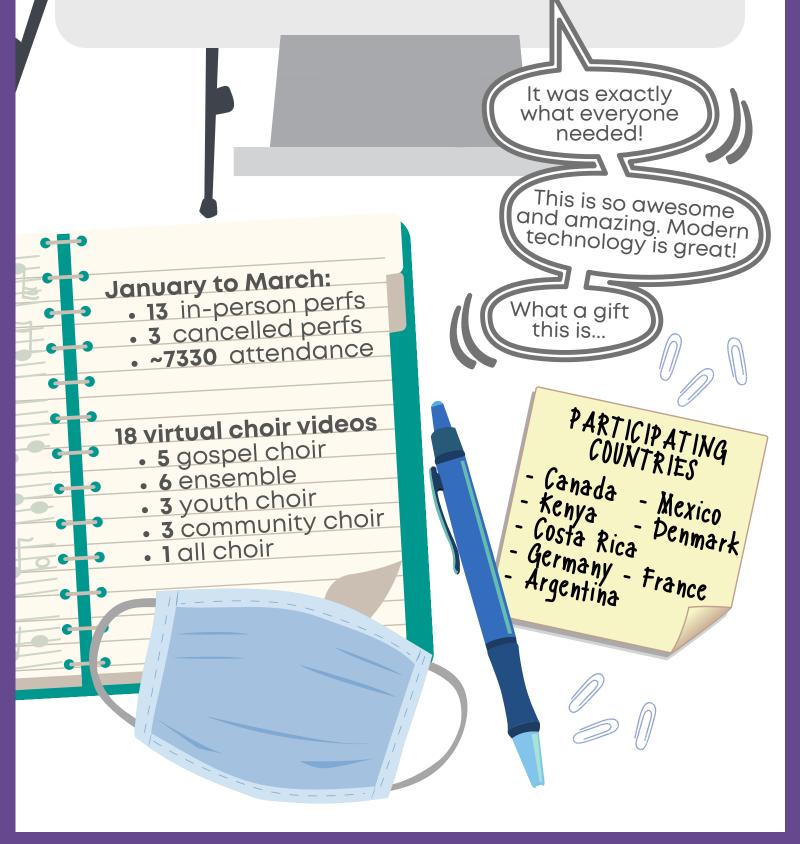
OICC Summer Concert 2,500 views

12 other appearances



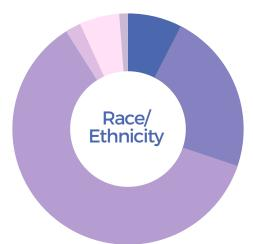




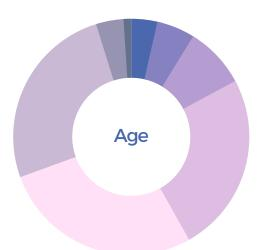


2020 Demographics





Asian/Pacific Islander	7.52%
Black/African American	22.57%
European/White	60.68%
Latinx	2.18%
Mixed Race	5.58%
Native American	1.21%
out of 412 responses	



13-20	3.56%
26-35	5.23%
36-45	8.37 %
46-50's	24.69%
60's	27.62%
70's	25.73%
80's	3.77%
90's+	1.05%
aut of 170 recommence	

out of 478 responses



Female	73.11%
Male	25.08%
Non Binary	1.81%
out of 662 responses	
Identifies as Queer	16.77%
out of 495 responses	



Percentages are calculated with the total number of answers provided for any given question on Eventbrite registrations.

